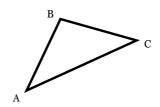
2.4 The Cosine Law

Two situations where the Sine Law WILL NOT work...



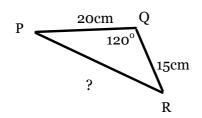


So we therefore need a new strategy... called the COSINE LAW.

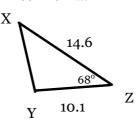


Solving for a side with the COSINE law...

Example...

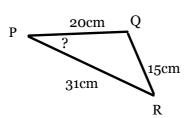


Your Turn...

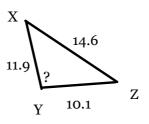


Solving for an angle with the COSINE law...

Example...

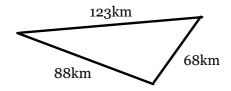


Your Turn...

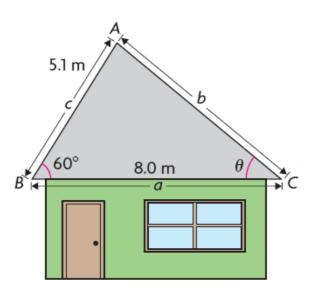


Note: If you have to choose an angle to solve for, choose the largest one!

Example: Solve the triangle.



Mitchell wants his 8.0 wide house to be heated with a solar hot-water system. The tubes form an array that is 5.1 m long. In order for the system to be effective, the array must be installed on the south side of the roof and the roof needs to be inclined by 60° . If the north side of the roof is inclined more than 40° , the roof will be too steep for Mitchell to install the system himself. Will Mitchell be able to install this system by himself?



.

Homefun

Pg 119 #(1, 2, 4, 5)ac, 7, 8, 10, 14, 15, 20, 23

Key Idea

- Given any triangle, the cosine law can be used if you know
 - two sides and the angle contained between those sides (SAS) or
 - all three sides (SSS)

Need to Know

• The cosine law states that in any △ABC,

$$a^{2} = b^{2} + c^{2} - 2bc \cos A$$

 $b^{2} = a^{2} + c^{2} - 2ac \cos B$
 $c^{2} = a^{2} + b^{2} - 2ab \cos C$

